

GOVERNMENT OF KARNATAKA

DEPARTMENT OF HEALTH & FAMILY WELFARE

COVID-19

MEDIA BULLETIN

DATE: 18-06-2023

The first case of Corona Virus infection, which has caused a pandemic resulting in catastrophic health implications and human miseries throughout the globe, was detected in state on 08.03.2020. It was a case of international traveler returning to Bengaluru Urban.

A robust surveillance system with elaborate contingency plan is in place for limiting the spread of the disease.

In the fight against COVID-19 pandemic an effective intervention in the form of COVID vaccination has been implemented in Karnataka since January 16th 2021 as per Government of India operational guidelines.

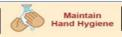
The state is addressing the ongoing challenge of COVID 19 through the 5 pillars of Management i.e., "Test- Track- Treat- Vaccinate and Adherence to COVID Appropriate Behaviour".

1	Today's Discharges	1
2	Total Discharges	4048181
3	Today's Tests Conducted	3621
4	Total Tests Conducted	71003130
5	Today's Positives	3
6	Total Active Cases	32
7	Deaths Reported Today	1
8	Total Covid Deaths	40315
9	Total Positive Cases	4088570
10	Positivity Rate for the day	0.08%
11	Weekly Total Positivity Rate [#]	0.21%
12	Case Fatality Rate (CFR) for the day	33.33%
13	Weekly Case Fatality Rate [#]	4.76%

From 12-06-2023 to 18-06-2023

		CUMULATIVE							
SI.	Intl Airport	No of Intl	No of	Passenger	•		Positive	Positive	
No		flights	passengers	tested	Recived	Reports	(June -2023)	since 2020	
1	Bengaluru	30	6699	142	143	0	5	3679	
2	Mangaluru	5	916	20	0	0	0	678	

	Particulars	Cumulative
Α	Total Passengers screened at Air ports	3074021
В	Total Passengers tested at Airports	90369





Source: CoWIN	N Portal district wise	report
	Day 883 (till 3:30 PM)	Cumulative (16.01.2021 to 18.06.2023)
Achievement of HCW 1st dose	0	766654
Achievement of HCW 2nd dose	0	767122
Achievement of HCW Precaution Dose	0	545263
Achievement of FLW 1st dose	0	946409
Achievement of FLW 2nd dose	0	949625
Achievement of FLW Precaution Dose	0	610753
Achievement of 12-14 years 1st dose	0	2325351
Achievement of 12-14 years 2nd dose	0	2150939
Achievement of 15-17 years 1st dose	0	2816441
Achievement of 15-17 years 2nd dose	0	2719861
Achievement of 18-44 years 1st dose	1	29396888
Achievement of 18-44 years 2nd dose	0	29576450
Achievement of 44-59yrs 1st dose	0	11601264
Achievement of 44-59yrs 2nd dose	0	11776649
Achievement of above 60 years 1st dose	0	7321574
Achievement of above 60 years 2nd dose	0	7450867
Achievement of 18+ years Precaution Dose	1	6717055
Achievement of 60+ years Precaution Dose	0	3711345
Achievement of > 45 years 1st dose	0	18922838
Achievement of > 45 years 2nd dose	0	19227516
Total 1st dose administered	1	55174581
Total 2nd dose administered	0	55391513
Total Precaution Doses administered	1	11584416
Total Achievement	2	122150510
Severe AEFIs	0	2
Serious AEFIs	0	23

LABORATORY DATA

Date	Rapid Antigen Detection Test	RT PCR & Other methods	Total Test
Today	1117	2504	3621
Cumulative Total (For 2023 till today)	532141	740441	1272582
Cumulative Total (For 2022)	3165442	9977684	13143126
Cumulative Total (For year 2021)	6954678	35436679	42391357
Cumulative Total (for year 2020)	3726803	10469262	14196065
Cumulative Total (Tilldate)	14379064	56624066	71003130

	Genome Sequencing COVID -19 Variants identified till date.											
SI.		March 2021- Dec- 2021		Jan-2022- Dec-2022		Jan-Apr-2023		May-23		Grand Total		
No.	VoC/VoI	VOC reported	% contribution	VOC reported	% contribution	VOC reported	% contribution	VOC reported	% contribution	VOC reported	% contribution	
1	Alpha	156	3.50%		-					156	0.76%	
2	Beta	8	0.20%		-					8	0.03%	
3	Delta & its Sublineages	4027	90.70%	599	4.02%					4626	22.82%	
4	Others (ETA/kappa/ pango)	184	4.10%	961	6.45%	147	20.60%	15	6.43%	1307	6.44%	
5	Omicron of Which	66	1.50%	13319	89.50%	564	79.32%	218	93.56%	14167	69.91%	
5a	BA 1.1.529	62	93.90.%	1809	13.58%	2	0.35%			1873	13.22%	
5b	BA1	4	6.10%	132	0.99%	0	0.00%			136	0.95%	
5c	BA2	•		9904	74.53%	16	2.83%			9922	70.03%	
5d	BA3	•		19	0.14%	2	0.35%	2	0.91%	21	0.14%	
5e	BA4			102	0.76%	0	0.00%			102	0.71%	
5F	BA5		-	1132	8.49%		0.00%			1132	7.99%	
	(i) XBB			221	1.65%	544	96.45%	216	99.08%	981	6.92%	
	Total	4441		14879		711		233		20264		

^{*}Data received from SSU.









Programmatic Updates

Mental Health Counselling Data (held on 17.06.2023)

No of patients counselled	Cumulative No of patients counselled
0	2808460

1	Karnataka has operationalised State Control Room & District Control Room for real time monitoring, address COWIN portal issues, AEFI queries and media scanning.
02	"Corona Watch" Mobile AP-P- can be downloaded from https://covid19.karnataka.gov. inIn this app you can see
	the spots visited by Positive Patients up to 14 days Prior to testing Positive. Also, it shows the nearest First
	Respondent Hospitals and Helpline numbers.
03	During the COVID-19 lockdown period, for assisting public on fever, cold, cough & respiratory
	Problems a unique helpline Number 14410 called "Apthamitra" has been started by Government of
	Karnataka. 210 lines have been reserved for receiving calls of COVID-19.
04	To know the Result of the Covid test using SRF ID, please followthe link-
	https://www.covidwar.karnataka.gov.in/service1

Appeal to Public: Any individual who has been in personal contact with COVID-19 infected person must remain in Home Isolation irrespective of having any symptoms or not. Also, should self-notify if symptomatic to nearest Government Hospital or free call "Aptamitra" Helpline 14410. Follow COVID appropriate behavior such as maintain personal hygiene, wear mask covering both nose and mouth, use tissue paper/handkerchief while coughing or sneezing, frequently wash hands with soap and water or use hand sanitizer, maintain social distance and avoid attending mass social gatherings etc.,

Help us to Help you←------>Stay Home, Be Safe
Let us fight COVID-19 together

All the Guidelines and Advisories are available at State Health and Family Welfare Department Website:

https://karunadu.karnataka.gov.in/hfw/kannada/Pages/covid-19.aspx

Govt. of Karnataka Official COVID-19 Information Website:

http://covid19.karnataka.gov.in

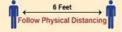
Date: 18-06-2023

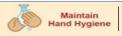
COVID-19 Vaccination Program Information:

District wise COVID-19 vaccination coverage Cumulative till 18.06.2023, 3:30 PM (Source: District wise coverage in CoWIN Portal) Achievement of 12-14 Achiev District Achievement Health Care Worker Achievement Front Line Worker Achievement of 45+ years **Total Achievement** of 60+ years Total Doses 1st Dose 2nd Dose 1st Dose 2nd Dose caution Dose SLNo 1st Dose 2nd Dose Dose Dose BBMP 382052 373683 Belagavi Mysore Bellary Tumkur Kalaburgi Vijavapura Dharwad Hassan Bagalkot Mandya Raichur Bangalore Urban Chitradurga Shimoga Bidar Davanagere Kolar Haveri Koppa Uttar Kannada Udupi Chikkaballapur Yadgir Bangalore Rura Ramanagara Chikamagalur Gadag Chamaraianaga Kodagu Total 2325351 2150939







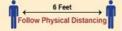




	Districtwise Abstract of COVID-19												
SI. No	District Name	Today's Positives	Total Positives	Today's Discharges	Total Discharges	Total Active Cases	Today's Reported Covid Deaths	Total Covid Deaths	Death due to Non- Covid reasons				
1	Bagalakote	0	41322	0	40953	0	0	369	0				
2	Ballari	0	117806	0	116011	0	0	1793	2				
3	Belagavi	0	101947	0	100938	1	0	1006	2				
4	Bengaluru Rural	0	80826	0	79909	3	0	914	0				
5	Bengaluru urban	0	1886833	0	1869819	13	0	17000	1				
6	Bidar	0	30117	0	29693	0	0	420	4				
7	Chamarajanagara	0	44473	0	43934	0	0	528	11				
8	Chikkaballapura	0	56263	0	55800	0	0	462	1				
9	Chikkamagaluru	0	58293	0	57886	0	0	407	0				
10	Chitradurga	0	46719	0	46477	0	0	242	0				
11	Dakshina Kannada	0	137326	0	135460	0	1	1856	10				
12	Davanagere	0	58510	0	57881	0	0	629	0				
13	Dharwada	0	86537	0	85116	0	0	1414	7				
14	Gadag	0	30727	0	30388	0	0	339	0				
15	Hassana	0	146021	0	144710	0	0	1309	2				
16	Haveri	0	27305	0	26628	1	0	676	0				
17	Kalaburagi	0	78024	1	77127	1	0	896	0				
18	Kodagu	0	50945	0	50587	3	0	354	1				
19	Kolara	0	64392	0	63725	0	0	667	0				
20	Koppala	0	41621	0	41076	0	0	545	0				
21	Mandya	0	102536	0	101823	1	0	712	0				
22	Mysuru	0	234535	0	231957	2	0	2576	0				
23	Raichuru	0	46496	0	46126	0	0	370	0				
24	Ramanagara	0	31352	0	31003	0	0	349	0				
25	Shivamogga	2	86310	0	85154	5	0	1150	1				
26	Tumakuru	0	160992	0	159767	0	0	1225	0				
27	Udupi	0	96512	0	95962	0	0	550	0				
28	Uttara Kannada	0	72331	0	71510	1	0	820	0				
26	Vijayanagar	1	150	0	149	1	0	0	0				
30	Vijayapura	0	41285	0	40762	0	0	523	0				
31	Yadagiri	0	30028	0	29817	0	0	211	0				
32	Others*	0	36	0	33	0	0	3	0				
	Total	3	4088570	1	4048181	32	1	40315	42				











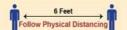
Annexure – I

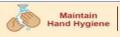
Today's Discharges								
Sl.No	District Name	Total	Patient Number*					
1	Bagalakote	0	0					
2	Ballari	0	0					
3	Belagavi	0	0					
4	Bengaluru Rural	0	0					
5	Bengaluru Urban	0	0					
6	Bidar	0	0					
7	Chamarajanagara	0	0					
8	Chikkaballapura	0	0					
9	Chikkamagaluru	0	0					
10	Chitradurga	0	0					
11	DakshinaKannada	0	0					
12	Davanagere	0	0					
13	Dharwada	0	0					
14	Gadag	0	0					
15	Hassana	0	0					
16	Haveri	0	0					
17	Kalaburagi	1	4145292					
18	Kodagu	0	0					
19	Kolara	0	0					
20	Koppala	0	0					
21	Mandya	0	0					
22	Mysuru	0	0					
23	Raichuru	0	0					
24	Ramanagara	0	0					
25	Shivamogga	0	0					
26	Tumakuru	0	0					
27	Udupi	0	0					
28	Uttara Kannada	0	0					
29	Vijayanagar	0	0					
30	Vijayapura	0	0					
31	Yadagiri	0	0					
	Total	1						

^{*} Patient numbers are State P Code

Date: 18-06-2023









Annexure – 2

	Today's Reported COVID-19 Deaths: 01												
SI. No	District	State P No.	Age in Yrs	Sex	Descrip tion	Symptoms	Co- Morbidities	DOA	DOD	Place of Death			
1	Dakshina Kannada	4145335	31	MALE	ILI	Fever, Cough	CLD, ADS	13-06-2023	17-06-2023	Private Hospital			



Date: 18-06-2023



